

# **Accreditation Report**

# Friendship Elementary School Hall County School System

Mr. Berry C Walton, Principal 4450 Friendship Road Buford, GA 30518

## **TABLE OF CONTENTS**

## **Executive Summary**

Introduction	. 2
Description of the School	. 3
School's Purpose	. 4
Notable Achievements and Areas of Improvement	5
Additional Information	. 6
Self Assessment	
Introduction	. 8
Standard 1: Purpose and Direction	. 9
Standard 2: Governance and Leadership	11
Standard 3: Teaching and Assessing for Learning	14
Standard 4: Resources and Support Systems	19
Standard 5: Using Results for Continuous Improvement	22
Report Summary	25
Stakeholder Feedback Diagnostic	
Introduction	27
Stakeholder Feedback Data	28
Evaluative Criteria and Rubrics	29

Areas of Notable Achievement	30
Areas in Need of Improvement	31
Report Summary	32
Student Performance Diagnostic	
Introduction	34
Student Performance Data	35
Evaluative Criteria and Rubrics	36
Areas of Notable Achievement	37
Areas in Need of Improvement	38
Report Summary	39
AdvancED Assurances	
Introduction	41
AdvancED Assurances	42

# **Executive Summary**

#### Introduction

Every school has its own story to tell. The context in which teaching and learning takes place influences the processes and procedures by which the school makes decisions around curriculum, instruction, and assessment. The context also impacts the way a school stays faithful to its vision. Many factors contribute to the overall narrative such as an identification of stakeholders, a description of stakeholder engagement, the trends and issues affecting the school, and the kinds of programs and services that a school implements to support student learning.

The purpose of the Executive Summary (ES) is to provide a school with an opportunity to describe in narrative form the strengths and challenges it encounters. By doing so, the public and members of the school community will have a more complete picture of how the school perceives itself and the process of self-reflection for continuous improvement. This summary is structured for the school to reflect on how it provides teaching and learning on a day to day basis.

#### Description of the School

Describe the school's size, community/communities, location, and changes it has experienced in the last three years. Include demographic information about the students, staff, and community at large. What unique features and challenges are associated with the community/communities the school serves?

Friendship Elementary School is located in a suburban area approximately 50 miles northeast of Atlanta, GA, Hall County. The school is located at 4450 Friendship Road, Buford, GA. The school opened in 1995 to accommodate the rapid growth in the community. The facility has been renovated twice with the most recent change coming in 2010 with the enlargement of the gymnasium. Prior to that, additional classrooms were added in the form of a 5th grade wing, housing 8 new classrooms. The building is an up to date modern facility which includes 2 computer labs, a learning commons area, gymnasium, art and music rooms. The facility is equipped with a full service cafeteria and an office suite for the office, administration and support staff. State of the art multimedia projection systems were installed in all classrooms in 2014. The school also became a completely wireless facility in 2012 through SPLOST funds. These funds were also used to add laptops computers and student devices. All of these resources and more were added to support teaching and learning in a 21st century classroom in our school.

Friendship Elementary currently serves approximately 650 students, K-5. We have experienced some demographic changes over the past 3 years. Our free and reduced percentage has gone from the high 30 percentiles to the high 40 percentiles. We have a variety of socioeconomic levels that present the biggest challenge for us.

Friendship Elementary is a school of choice which includes a Wellness Program and Advanced Scholars Program. We do accept students from other attendance zones within our school system to participate in these programs. Our students are actively involved outside the school in several programs offered on and off site such as Girls on the Run, Dreambox, The Dojo and STEM. Parent participation is strong with an active and successful PTO program. We try to promote a feeling of belonging with our stakeholders and realize that our school is the focal point of our community. We want our community to be proud of our school and to feel welcomed at anytime. We strive to be trustworthy with relationships of both the student and community.

All of our certified teacher are highly qualified with various advanced degrees. Over 70% of our staff tenure is 10 years or more. We have 43 certified faculty and 23 classified staff members.

SY 2014-2015 Page 3

© 2015 Advance Education, Inc. All rights reserved unless otherwise granted by written agreement.

#### **Notable Achievements and Areas of Improvement**

Describe the school's notable achievements and areas of improvement in the last three years. Additionally, describe areas for improvement that the school is striving to achieve in the next three years.

Friendship Elementary School has made many notable achievements that align to our schools purpose and goals. Due to our approach to planning and instruction it has systematically enhanced our level of delivery. Teachers collaborate as grade levels to create unit plans that align with the Common Core Standards. A variety of strategies are planned to provide differentiated instruction based on informal, formative and summative assessments, technology integration, and best practices methods. Through our Response to Intervention process we have seen improvements in academic achievements as well. We provide a 20 minute segment of time each day that is devoted to the accommodations for our students that are in the Response to Intervention program. We are very proud of our current CCRPI report as one of the leaders in the school system. Our Odyssey of the Mind team places in statewide competitions, our Wellness Program has received numerous state and national recognitions and several 5th grade students have been recognized for outstanding writing talent. We have a Junior Master Gardener program that is offered to students that includes a flower and vegetable garden that is used as an outdoor classroom providing hands on learning.

While we note our achievements, we also realize that there are areas that need improvement as well. Our main challenge is in the math content area. We carefully look at data to analyze and evaluate our instructional practices. This process ensures accountability for teachers and monitors progress being made in math. We work closely with our math coordinator to ensure fidelity with best practices. We have implemented the guided math program to provide small group instruction within our classrooms.

Great efforts have been made to improve our math instruction and our staff will continue to attend professional learning opportunities to provide high quality instruction.

#### **Additional Information**

Provide any additional information you would like to share with the public and community that were not prompted in the previous sections.

We are not a charter school but we are a school of choice. Part of our focus is student and staff wellness improvements. Three years ago, we committed to emphasizing health and wellness throughout our day and school. Our motto is Friendship Elementary...building stronger minds and bodies! We are a bronze level school with the Alliance of a Healthier Generation and we are a Fit Friendly School through the American Heart Association. Research indicates that the a stronger body correlates to a stronger mind.

We have an Advanced Scholars Program in our 2-5 grades. We determine the top 25% of students in each of those grade levels and have an accelerated academic pace as well as some project based learning.

We promote problem solving within our instructional practices by facilitating and not using whole group instruction only when necessary. Project based learning is a strategy used at Friendship Elementary to create opportunities to think independently.

We continuously provide professional learning in technology so our teachers have the necessary skills to provide this learning style.

# **Self Assessment**

#### Introduction

AdvancED's Self Assessment (SA) diagnostic is based on the AdvancED Standards of Quality, which serves as the foundation of the accreditation and continuous improvement process. The SA is a valuable tool for collaboratively engaging staff members and stakeholders in purposeful, honest dialogue and reflection to assess the institution's adherence to the Standards, and guide its continuous improvement efforts. The SA includes the institution's self-ratings of and the evidence cited for each of the indicators, comments that explain the indicator's ratings and an overall narrative for each Standard. The results of the SA are reviewed by the External Review Team as one essential component of the preparation process for the institution's External Review.

## **Standard 1: Purpose and Direction**

The school maintains and communicates a purpose and direction that commit to high expectations for learning as well as shared values and beliefs about teaching and learning.

Overall Rating: 2.67

Indicator	Statement or Question	Response	Evidence	Rating
	The school engages in a systematic, inclusive, and comprehensive process to review, revise, and communicate a school purpose for student success.	The school's process for review, revision, and communication of the purpose statement is documented. The process is formalized and implemented on a regular schedule. The process includes participation by representatives from all stakeholder groups. The purpose statement focuses on student success.	Survey results  Examples of communications to stakeholders about the school's purpose (i.e. website, newsletters, annual report, student handbook)  Communication plan to stakeholders regarding the school's purpose  Minutes from meetings related to development of the school's purpose  Documentation or description of the process for creating the school's purpose including the role of stakeholders  Purpose statements - past and present	Level 3

Indicator	Statement or Question	Response	Evidence	Rating
	commit to a culture that is based on shared values and beliefs about teaching and learning and supports challenging, equitable educational programs and learning experiences for all students that include achievement of learning, thinking, and life skills.	Commitment to shared values and beliefs about teaching and learning is sometimes evident in documentation. This commitment is sometimes reflected in communication among leaders and most staff. Some challenging educational programs and equitable learning experiences are implemented so that all students achieve some degree of learning, thinking, and life skills. Evidence indicates some commitment to instructional practices that include active student engagement, a focus on depth of understanding, and the application of knowledge and skills. School leadership maintains high expectations for professional practice.	Agendas and/or minutes that reference a commitment to the components of the school's statement of purpose  Survey results  The school's statement of purpose	Level 2

Indicator	Statement or Question	Response	Evidence	Rating
Indicator 1.3	Statement or Question  The school's leadership implements a continuous improvement process that provides clear direction for improving conditions that support student learning.	School leaders implement a documented, systematic continuous improvement process for improving student learning and the conditions that support learning. All stakeholder groups are engaged in the process. School personnel maintain a profile with current and comprehensive data on student and school performance. The profile contains analyses of data used to identify goals for the improvement of achievement and instruction that are aligned with the school's purpose. Improvement goals have measurable performance targets. The process includes action planning that identifies measurable objectives, strategies, activities, resources, and timelines for achieving improvement goals. School leaders hold all school personnel accountable for and evaluate the overall quality of the implementation	Survey results  The school data profile  Agenda, minutes from continuous improvement planning meetings	Rating Level 3
		of all interventions and strategies. The process is reviewed and evaluated.  Documentation that the process yields improved student achievement and instruction is available and		

Reflect upon your responses to each of the indicators and performance levels by considering and responding to the following questions when drafting your narrative response. Use language from the performance level descriptions to guide your writing. Cite sources of evidence External Review team members may be interested in reviewing.

Our areas of strength would include our School Council and PTO groups and activities associated with those groups. We strive to create a culture that everyone feels valued at our school. All of our parents are encourage and expected to participate in our activities and to call with concerns as well. We provide communication both electronically and in a hard copy format. Comprehensive data reports are accessible to stakeholders and are used in the school improvement process by setting goals for achievement. These goals are measurable along with strategies, resources, and timelines.

There is always room for improvement in the areas of communication. Our ELL population is increasing and we must do a better job in communicating with that population. There are times when we do not provide enough communication when we are changing a policy or procedure.

Each teacher has a systematic approach to data collection but as a school we need to do a better job of analyzing that data from a building standpoint.

We will continue to provide these current actions to make sure that our strengths are consistent and timely as the school year progresses.

We are meeting with our Leadership team to look ways to communicate more effectively with our ELL population and the challenges associated with that language barrier and lack of internet, emails, etc.

## Standard 2: Governance and Leadership

The school operates under governance and leadership that promote and support student performance and school effectiveness.

Overall Rating: 3.0

Indicator	Statement or Question	Response	Evidence	Rating
2.1	The governing body establishes policies and supports practices that ensure effective administration of the school.	school's purpose and direction and the effective operation of the school. Policies and practices promote effective instruction and assessment that produce equitable and challenging learning experiences for all students. There are	Communications to	Level 3

Indicator	Statement or Question	Response	Evidence	Rating
2.2	The governing body operates responsibly and functions effectively.	The governing body has a process to ensure that its decisions and actions are in accordance with defined roles and responsibilities, a code of ethics, and free of conflict of interest. Governing body members participate in a systematic, formal professional development process regarding the roles and responsibilities of the governing	Communication plan to inform all staff on code of ethics, responsibilities, conflict of interest  Proof of legal counsel  Assurances, certifications	Level 3
			•Governing code of ethics	

Indicator	Statement or Question	Response	Evidence	Rating
	autonomy to meet goals for achievement and instruction and	operations of the school. The governing	Roles and responsibilities of school leadership School improvement plan developed by the school Stakeholder input and feedback Maintenance of consistent academic oversight, planning, and resource allocation Communications regarding board actions Agendas and minutes of meetings	Level 3



#### **Accreditation Report**

Friendship Elementary School

Areas of improvement would include minimizing assessments and the GPS because there is not enough time to get it all done with fidelity. More tangible math resources in terms of our math instructional model would be helpful.

We will continue to evaluate our instructional process through grade level meetings, PL opportunities, ongoing collaboration and give input when asked at the central level.

Again, through monthly meetings and central level input, we will continue to look for ways to improve the instructional process. Some of the weaknesses noted are mandated by our DOE.

Indicator	Statement or Question	Response	Evidence	Rating
3.3	Teachers engage students in their learning through instructional strategies that ensure achievement of learning expectations.	Teachers plan and use instructional strategies that require student collaboration, self-reflection, and development of critical thinking skills. Teachers personalize instructional strategies and interventions to address individual learning needs of students when necessary. Teachers use instructional strategies that require students to apply knowledge and skills, integrate content and skills with other disciplines, and use technologies as instructional resources and learning tools.	*Teacher evaluation criteria     *Agenda items addressing these strategies     *Professional development focused on these strategies     *Authentic assessments     *Examples of student use of technology as a learning tool     *Student work demonstrating the application of knowledge     *Findings from supervisor walk-thrus and observations     *Interdisciplinary projects	

Indicator	Statement or Question	Response	Evidence	Rating
3.4	School leaders monitor and support the improvement of instructional practices of teachers to ensure student success.	School leaders formally and consistently monitor instructional practices through supervision and evaluation procedures to ensure that they 1) are aligned with the school's values and beliefs about teaching and learning, 2) are teaching the approved curriculum, 3) are directly engaged with all students in the oversight of their learning, and 4) use content-specific standards of professional practice.	Curriculum maps  Documentation of collection of lesson plans and grade books  Supervision and evaluation procedures  Peer or mentoring opportunities and interactions  Recognition of teachers with regard to these practices  Examples of improvements to instructional practices resulting from the evaluation process  Administrative classroom observation protocols and logs	Level 3

Indicator	Statement or Question	Response	Evidence	Rating
3.5	Teachers participate in collaborative learning communities to improve instruction and student learning.	Learning from, using, and discussing the results of inquiry practices such as action research, the examination of	Examples of cross curricular projects, interdisciplinary instruction, and classroom action research project     Common language, protocols and reporting tools     We rated a 2 because we need to do a better job of collaboration across grade levels.	Level 2

Indicator	Statement or Question	Response	Evidence	Rating
3.6	Teachers implement the school's instructional process in support of student learning.	that informs students of learning expectations and standards of performance. Exemplars are often provided to guide and inform students. The process includes multiple measures, including formative assessments, to inform the ongoing modification of instruction and provide data for possible	expectations and standards of performance •Examples of	Level 3

Mentoring, coaching, and induction programs support instructional improvement consistent with the school's values and beliefs about teaching and learning.  munitj 1 0 0 1 419.6 4c 27 248 m 27 369   27 0 0 0 RG 110.7 369 139 agedon	Indicator	Statement or Question	Response	Evidence	Rating
		Mentoring, coaching, and induction programs support instructional improvement consistent with the school's values and beliefs about teaching	munitj 1 0 0 1 419.6 4c 27 248 m 27 369		

Indicator	Statement or Question	Response	Evidence	Rating
3.8	The school engages families in meaningful ways in their children's education and keeps them informed of their children's learning progress.	Programs that engage families in meaningful ways in their children's education are designed and implemented. School personnel regularly inform families of their children's learning progress.	Volunteer program with variety of options for participation      List of varied activities and communications modes with families, e.g., info portal, online, newsletters, parent centers, academic nights, open house, early release days      Calendar outlining when and how families are provided information on child's progress      Parental/family/caregiver involvement plan including activities, timeframes, and evaluation process	Level 3

Indicator	Statement or Question	Response	Evidence	Rating
3.9	The school has a formal structure whereby each student is well known by at least one adult advocate in the school who supports that student's educational experience.	School personnel participate in a structure that gives them long-term interaction with individual students, allowing them to build strong relationships over time with the student. All students may participate in the structure. The structure allows the school employee to gain insight into and serve as an advocate for the student's needs regarding learning skills, thinking skills, and life skills.	Curriculum and activities of formal adult advocate structure     Description of formal adult advocate structures	Level 3

Indicator	Statement or Question	Response	Evidence	Rating
3.10	Grading and reporting are based on clearly defined criteria that represent the attainment of content knowledge and skills and are consistent across grade levels and courses.	Teachers use common grading and reporting policies, processes, and procedures based on clearly defined criteria that represent each student's attainment of content knowledge and skills. These policies, processes, and procedures are implemented consistently across grade levels and courses. Stakeholders are aware of the policies, processes, and procedures. The policies, processes, and procedures are regularly evaluated.	Evaluation process for grading and reporting practices     Sample report cards for each grade level and for all courses     Sample communications to stakeholders about grading and reporting  Policies, processes, and procedures on grading and reporting	Level 3

Reflect upon your responses to each questions when drafting your narrativ	e response. Use language from	the performance level description	
Cite sources of evidence External Rev	new team members mav be inter	restea in reviewing.	
Cite sources of evidence External Rev			sed to ensure that all areas of
Data is used consistently for decision ma			sed to ensure that all areas of
			sed to ensure that all areas of
			sed to ensure that all areas of
			sed to ensure that all areas of
			sed to ensure that all areas of
			sed to ensure that all areas of
			sed to ensure that all areas of
			sed to ensure that all areas of
			sed to ensure that all areas of
			sed to ensure that all areas of

## **Standard 4: Resources and Support Systems**

The school has resources and provides services that support its purpose and direction to ensure success for all students.

Overall Rating: 2.14

Indicator	Statement or Question	Response	Evidence	Rating
4.1	Qualified professional and support staff are sufficient in number to fulfill their roles and responsibilities necessary to support the school's purpose, direction, and the educational program.	Policies, processes, and procedures describe how school leaders are to access, hire, place, and retain qualified professional and support staff. School leaders determine the number of personnel necessary to fill the roles and responsibilities necessary to support the school purpose, educational programs, and continuous improvement. Sustained fiscal resources are available to fund most positions critical to achieve the purpose and direction of the school.	Policies, processes, procedures and other documentation related to the hiring, placement and retention of professional and support staff  Assessments of staffing needs  Documentation of highly qualified staff	Level 2

Indicator	Statement or Question	Response	Evidence	Rating
4.2	Instructional time, material resources, and fiscal resources are sufficient to support the purpose and direction of the school.	Instructional time, material resources, and fiscal resources are sometimes focused on supporting the purpose and direction of the school. Instructional time is usually protected. School leaders attempt to secure material and fiscal resources to meet the needs of all students. School leaders express a desire to allocate instructional time, material resources, and fiscal resources so that all students have equitable opportunities to attain challenging learning expectations. Efforts toward the continuous improvement of instruction and operations sometimes include achieving the school's purpose and direction.	School schedule     Alignment of budget with school purpose and direction     School calendar	Level 2

Indicator	Statement or Question	Response	Evidence	Rating
4.3		School leaders have some expectations for maintaining safety, cleanliness, and a healthy environment and have shared these definitions and expectations with most stakeholders. Selected school personnel are accountable for maintaining these expectations. Some measures are in place that allow for tracking of these conditions. Personnel work to improve these conditions. Results of improvement efforts are monitored.	Documentation of compliance with local and state inspections requirements      Documentation of emergency procedures such as fire drills, evacuation and other emergency procedures.      System for maintenance requests      Maintenance schedules      Safety committee responsibilities, meeting schedules, and minutes	Level 2

		]

Indicator	Statement or Question	Response	Evidence	Rating
4.7	support the counseling, assessment, referral, educational, and career planning needs of all students.	School personnel endeavor to determine the counseling, assessment, referral, educational, and career planning needs of students in the school. School personnel provide or coordinate programs to meet the needs of students when possible. School personnel evaluate all programs. Improvement plans related to these programs are sometimes designed and implemented to meet the needs of students.	•List of services available	

Reflect upon your responses to each of the indicators and performance levels by considering and responding to the following questions when drafting your narrative response. Use language from the performance level descriptions to guide your writing. Cite sources of evidence External Review team members may be interested in reviewing.

The resources and staff that we have are adequate to meet the needs of our staff and students. Our technology resources have been dramatically updated over the past couple of years. The support staff at the central office has always been available upon request.

Due to budget challenges, some of our support personnel and resource materials have been cut over the last couple of years. We would like to have more tangible academic resources available for classroom instruction. Some of our community/state agencies that we rely on for support have had budget challenges as well which can limit the support needed from them.

We will continue to make the needs of our staff and students a high priority by providing the support they need for success that is available.

Again, given the budget challenges that we face, it is important to be resourceful and find ways to overcome the shortfalls due to these challenges.

## **Standard 5: Using Results for Continuous Improvement**

The school implements a comprehensive assessment system that generates a range of data about student learning and school effectiveness and uses the results to guide continuous improvement.

Overall Rating: 2.6

Indicator	Statement or Question	Response	Evidence	Rating
5.1	The school establishes and maintains a clearly defined and comprehensive student assessment system.	School personnel use an assessment system that produces data from multiple assessment measures about student learning and school performance. The system generally provides consistent measurement across classrooms and courses. Some assessments, especially those related to student learning, are proven reliable and bias free. The system is evaluated for effectiveness in improving instruction, student learning, and the conditions that support learning.	Documentation or description of evaluation tools/protocols     Brief description of student assessment system including range of data produced from standardized and local assessments on student learning and school performance     Many staff members disagree with the notion that all of the assessments are reliable and biased free. We feel that the students in general are over-tested and with the new Milestones process, we are not sure about next steps.	

Indicator	Statement or Question	Response	Evidence	Rating
5.2	apply learning from a range of data sources, including	continuous improvement plans to	Survey results  Examples of use of data to design, implement, and evaluate continuous improvement plans and apply learning  List of data sources related to student learning, instruction, program effectiveness, and conditions that support learning	Level 3

Indicator	Statement or Question	Response	Evidence	Rating
5.3	Professional and support staff are trained in the eval9 Tm /F1 9l2y,1r	1j 0 0 Td 0 .		


Reflect upon your responses to each of the indicators and performance levels by considering and responding to the following questions when drafting your narrative response. Use language from the performance level descriptions to guide your writing. Cite sources of evidence External Review team members may be interested in reviewing.

The assessments that we use are beneficial in determining strengths and weaknesses of our students. We use a variety of informal measures as part of a continuous process to verify improvement and track student readiness.

There are too many assessments and it is time consuming to determine which ones are of the most benefit to student performance. A great

## **Report Summary**

#### **Scores By Section**



# Stakeholder Feedback Diagnostic

#### Introduction

The Stakeholder Feedback Diagnostic is designed to analyze the institution's survey results in terms of areas of achievement and areas that need improvement. Further, the diagnostic is essential to the accreditation and continuous improvement processes in that it provides the institution with a comprehensive view of the aggregate scores of the surveys administered, and the actual total of respondents for each survey type to derive a single score for this diagnostic. The performance level score computed at the completion of the diagnostic is used to broaden and enhance the external review team's understanding of the stakeholder's perceptions of the institution; the diagnostic should be used in the same manner by the institution as it engages in improvement planning.

## Stakeholder Feedback Data

#### **Areas of Notable Achievement**

#### Which area(s) indicate the overall highest level of satisfaction or approval?

Friendship Elementary School's overall highest level of satisfaction among parents and faculty was in the area of Using Results for Continuous Improvement had the overall highest level of satisfaction among. At Friendship we use a variety of formal and informal assessments to guide instruction and provide learning opportunities at all levels. Additionally, Purpose and Direction was rated highest among students because the principal and teachers are committed to high expectations for learning.

Which area(s) show a trend toward increasing stakeholder satisfaction or approval?

#### **Areas in Need of Improvement**

#### Which area(s) indicate the overall lowest level of satisfaction or approval?

The overall lowest level of satisfaction among stakeholders seems to be in the area of communication and input with regards to school wide policies and procedures. Parents and students feel that there should be more stakeholder involvement. Specific areas of improvement include providing continued opportunities for stakeholders to be involved in the education process.

#### Which area(s) show a trend toward decreasing stakeholder satisfaction or approval?

As a school we have noticed a trend toward decreasing parent involvement in a variety of opportunities offered, i.e., curriculum night, open house, room moms, volunteers and student mentors. We want to improve that by providing ample opportunities to be involved in the life or our school.

#### What are the implications for these stakeholder perceptions?

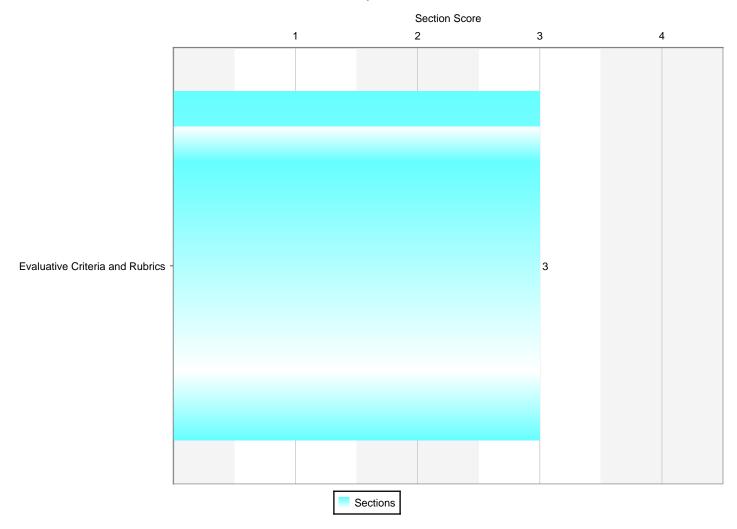
There appears to be a disconnect between faculty stakeholder and parent stakeholder perceptions. Faculty feels that a variety of opportunities are given to parents on a school level. However, according to data collected, parents feel they are not given ample opportunities for involvement and input.

#### Which of the above reported findings are consistent with findings from other stakeholder feedback sources?

All surveys used to note areas of improvement came from the TKES student surveys, as well as the AdvancED surveys. We also get feedback from our PTO and school council members. The findings were consistent in the area of more stakeholder involvement as we strive to continue providing opportunities of involvement at FES. Plans will be made to address these concerns and improvements in the future.

## **Report Summary**

## **Scores By Section**



# **Student Performance Diagnostic**

#### Introduction

The Student Performance Diagnostic provides an institution with a process to report summative student assessments. This diagnostic is significant to the accreditation and continuous improvement process as it serves as a resource for schools to view content area assessment results required by the state, district, or other entities, determine the quality and reliability of the given assessments, and show the alignment of the assessments to the school's curriculum. The performance level computed at the completion of the diagnostic is used by the external review team as a comprehensive report to understand fully the institution's assessment program; the diagnostic should be used in the same manner by the institution as it engages in improvement planning.

## **Student Performance Data**

Label	Assurance	Response	Comment	Attachment
1.	Did you complete the Student Performance	Yes		Student
	Data document offline and upload below?			Performance

## **Evaluative Criteria and Rubrics**

#### Areas of Notable Achievement

#### Which area(s) are above the expected levels of performance?

Based on longitudinal test data, Friendship students have consistently scored above expected levels of performance in the areas of reading and language arts.

#### Describe the area(s) that show a positive trend in performance.

Third and Fourth grade students have shown a positive trend in performance in the areas of Social Studies and Science.

#### Which area(s) indicate the overall highest performance?

Friendship students have consistently performed highest in the area of Reading.

#### Which subgroup(s) show a trend toward increasing performance?

Students with Disabilities have shown a trend toward increasing performance in the areas of Language Arts, Reading, Science and Social Studies.

English Language Learners have shown a trend toward increasing performance in the areas of Science and Social Studies.

#### Between which subgroups is the achievement gap closing?

Overall the achievement gap appears to be closing in the subgroup of Students with Disabilities. Within the subgroups of Students with Disabilities, English Language Learners, Race and Gender the achievement gap is closing most notably in the areas of Science and Social Studies.

#### Which of the above reported findings are consistent with findings from other data sources?

Developmental Reading Assessment (DRA) results confirm reported findings that Friendship students consistently perform at or above expected levels of achievement in Reading.

#### **Areas in Need of Improvement**

#### Which area(s) are below the expected levels of performance?

In all grade levels, data shows that Mathematics achievement is below expected levels of performance.

#### Describe the area(s) that show a negative trend in performance.

Scores indicate inconsistent growth in Mathematics across the grade levels and longitudinally.

#### Which area(s) indicate the overall lowest performance?

Historically, Mathematics has shown to be Friendship's area of lowest performance.

#### Which subgroup(s) show a trend toward decreasing performance?

Though none of Friendship's subgroups show a trend toward decreasing performance, there are some inconsistencies from year to year among Students with Disabilities and English Language Learners.

#### Between which subgroups is the achievement gap becoming greater?

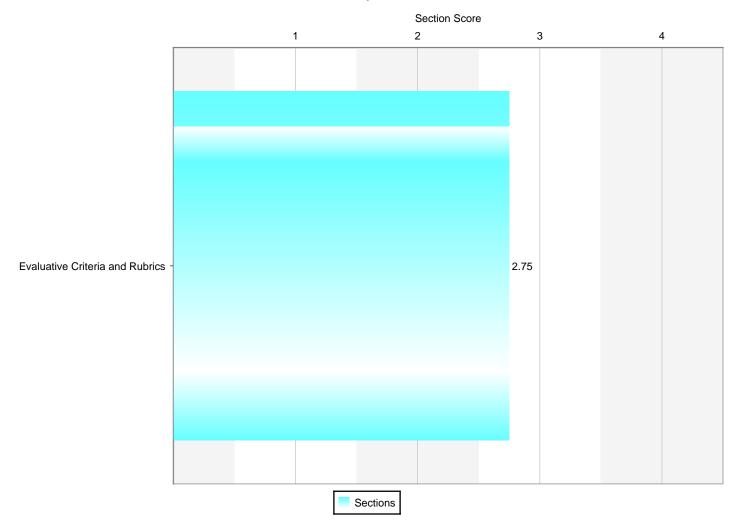
The data shows that the achievement gap among Students with Disabilities, English Language Learners, Race and Gender has not increased or decreased. Friendship's staff continues to work on closing the achievement gap in all areas with a strong focus in Mathematics.

#### Which of the above reported findings are consistent with findings from other data sources?

Teachers use various data sources to determine student progress in Mathematics. These sources include, but are not limited to informal classroom assessments, checklists and unit assessments.

## **Report Summary**

## **Scores By Section**



# **AdvancED Assurances**

### **Accreditation Report**

Friendship Elementary School

#### Introduction

AdvancED Policies and Procedures outline certain requirements that all institutions must meet in order to be in compliance. Institutions are required to verify whether or not they meet these requirements by answering a series of questions and in some cases, attaching evidence for review.

By responding to the questions in ASSIST and attaching evidence when required, the institution has verified whether it meets or does not meet each of the Assurances for Accreditation.

## **AdvancED Assurances**

Label	Assurance	Response	Comment	Attachment
1	The institution has read, understands, and complies with the AdvancED Policies and Procedures.	Yes		

2. The institution has reported all substantive changes in the institution that affect the scope and/or have an impact on the institution's ability to meet the AdvancED standards and policies. Such changes include, but are not limited to:  - Restructuring (merging, opening, or closing) of the institution or institution(s) within its jurisdiction  - Mission and purpose of the institution  - Governance structure of the institution, including changing to a charter school/school system, being the subject of a state takeover, or a change in ownership  - Grade levels served by the institution  - Staffing, including administrative and other non-teaching professionals personnel  - Available facilities, including upkeep and maintenance  - Level of funding  - School day or school year	Label	Assurance	Response	Comment	Attachment
geographically apart from the main campus - Student population that causes program or		changes in the institution that affect the scope and/or have an impact on the institution's ability to meet the AdvancED standards and policies. Such changes include, but are not limited to:  Restructuring (merging, opening, or closing) of the institution or institution(s) within its jurisdiction  Mission and purpose of the institution  Governance structure of the institution, including changing to a charter school/school system, being the subject of a state takeover, or a change in ownership  Grade levels served by the institution  Staffing, including administrative and other non-teaching professionals personnel  Available facilities, including upkeep and maintenance  Level of funding  School day or school year  Establishment of an additional location geographically apart from the main campus	Yes		

Label	Assurance	Response	Comment	Attachment
	The institution implements a written security and crisis management plan which includes emergency evacuation procedures and appropriate training for stakeholders. Attach the security and crisis management plan. (optional)	Yes		

Label	Assurance	Response	Comment	Attachment
	The institution monitors all financial transactions through a recognized, regularly audited accounting system.	Yes		

Label	Assurance	Response	Comment	Attachment
5.	The institution engages in a continuous improvement process and implements an improvement plan. Attach the improvement plan if the plan is not located in AdvancED's Adaptive System of School Improvement Support Tools (ASSIST).	Yes		Friendship SIP 2014-15